























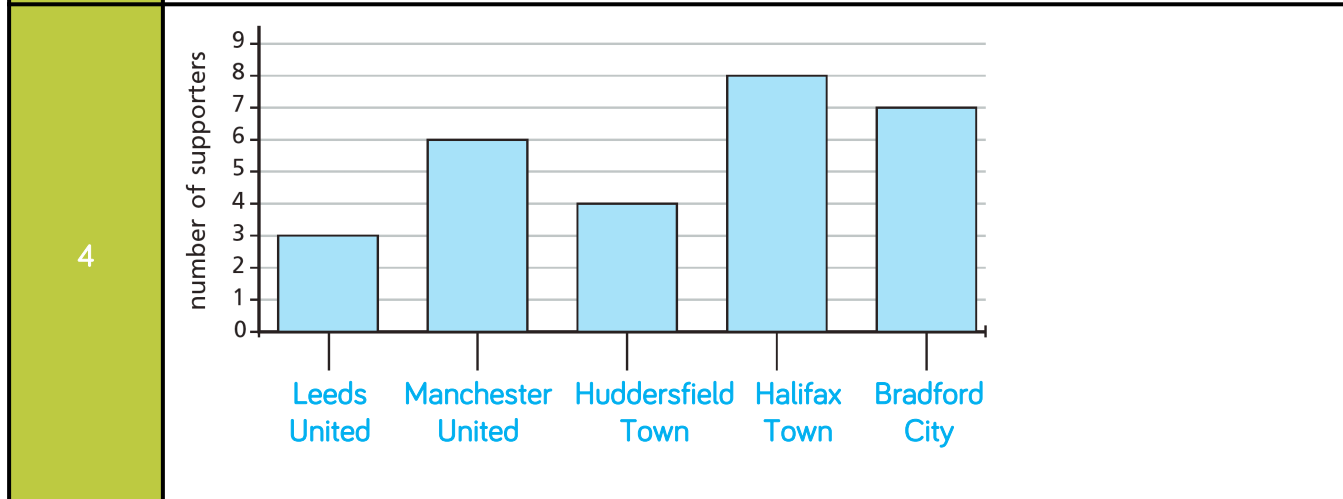


Question	Answer
----------	--------

1	<p>a) 8</p> <p>b) She has counted the number of pictures of ice creams on the pictogram, but each picture represents 2 ice creams.</p> <p>c) 12</p> <p>d) 3</p> <p>e)</p> <table border="1" style="width: 100%; border-collapse: collapse; text-align: center;"> <thead> <tr style="background-color: #f8d7da;"> <th style="width: 30%;">Ice cream flavour</th> <th>Number of ice creams sold</th> </tr> </thead> <tbody> <tr> <td>vanilla</td> <td></td> </tr> <tr> <td>chocolate</td> <td></td> </tr> <tr> <td>strawberry</td> <td></td> </tr> <tr> <td>mint choc</td> <td></td> </tr> </tbody> </table>	Ice cream flavour	Number of ice creams sold	vanilla		chocolate		strawberry		mint choc	
Ice cream flavour	Number of ice creams sold										
vanilla											
chocolate											
strawberry											
mint choc											

2	<p>a)</p> <table border="1" style="width: 100%; border-collapse: collapse; text-align: center;"> <thead> <tr style="background-color: #fff3cd;"> <th style="width: 20%;">Country</th> <th>Number of children visiting</th> </tr> </thead> <tbody> <tr> <td>Spain</td> <td style="color: blue;">8</td> </tr> <tr> <td>France</td> <td style="color: blue;">6</td> </tr> <tr> <td>USA</td> <td style="color: blue;">1</td> </tr> <tr> <td>UK</td> <td style="color: blue;">11</td> </tr> <tr> <td>Italy</td> <td style="color: blue;">0</td> </tr> </tbody> </table> <p>b)</p> <table border="1" style="width: 100%; border-collapse: collapse; text-align: center;"> <thead> <tr style="background-color: #fff3cd;"> <th style="width: 20%;">Country</th> <th>Number of children visiting</th> </tr> </thead> <tbody> <tr> <td>Spain</td> <td></td> </tr> <tr> <td>France</td> <td></td> </tr> <tr> <td>USA</td> <td></td> </tr> <tr> <td>UK</td> <td></td> </tr> <tr> <td>Italy</td> <td></td> </tr> </tbody> </table>	Country	Number of children visiting	Spain	8	France	6	USA	1	UK	11	Italy	0	Country	Number of children visiting	Spain		France		USA		UK		Italy	
Country	Number of children visiting																								
Spain	8																								
France	6																								
USA	1																								
UK	11																								
Italy	0																								
Country	Number of children visiting																								
Spain																									
France																									
USA																									
UK																									
Italy																									

3	<p>chart C</p> <p>There are 14 blue, 10 green, 2 yellow and 6 pink. If each division on the vertical axis is equal to 2 counters, then the columns in chart C show these numbers.</p>
---	---

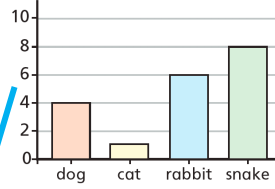


Question

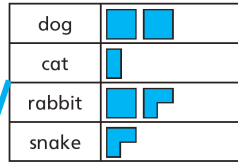
Answer

5

Class A	
dog	8
cat	2
rabbit	7
snake	12

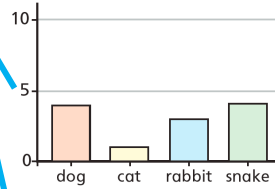


Class B	
dog	4
cat	1
rabbit	3
snake	4



Key = 4 children

Class C	
dog	4
cat	1
rabbit	6
snake	8



Class D	
dog	8
cat	2
rabbit	7
snake	3



Key = 4 children