


Starter activity

Can you label this bird?



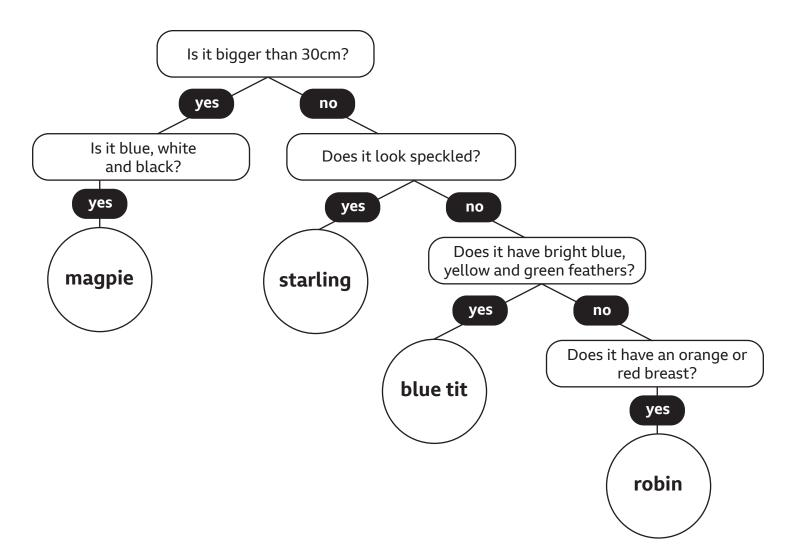
Classification keys

A key is a set of questions about the characteristics of living things.

You can use a key to identify a living thing or decide which group it belongs to by answering the questions.

Can you use the key on the next page to try and identify four commonly seen garden birds?

Use the fact files on the page and the videos from the Live Lesson to help you.





Size: 45cm Habitats: Woods, parks, gardens, farms, moors and towns.

This bird is a: magpie



Size: 21.5cm Habitats: Woods, grassland, farms and towns.

This bird is a: starling



Size: 11.5cm **Habitats:** Woods, parks, gardens, towns and cities.

This bird is a: **blue tit**



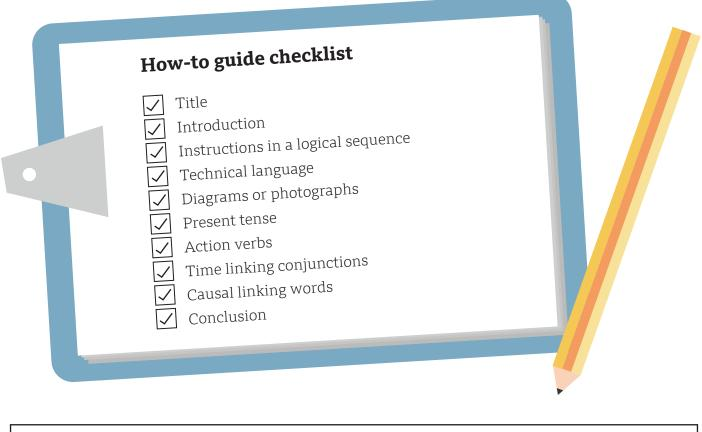
robin

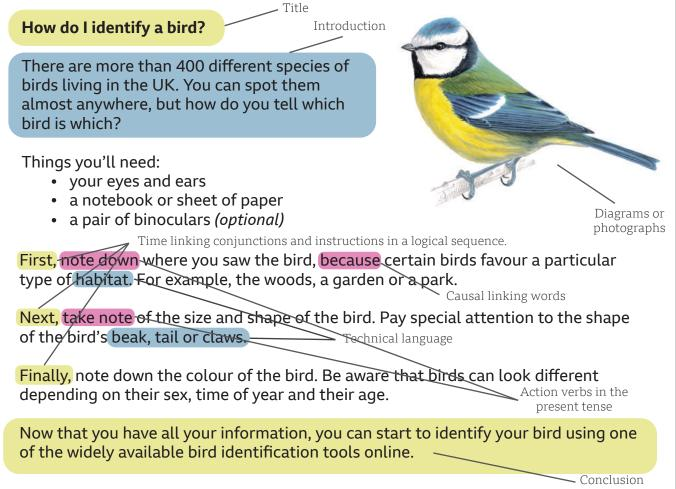
Size: 14cm Habitats: Woods, gardens, parks and farms.

This bird is a:

How-to guides

Can you identify the features of a how-to guide in the text below? Circle or highlight the features and tick them off in the checklist when you see them.





Data handling - Bar charts

Can you answer the questions using the bar chart below?

How many starlings were spotted?

Two types of birds were spotted the same number of times. Which were they?



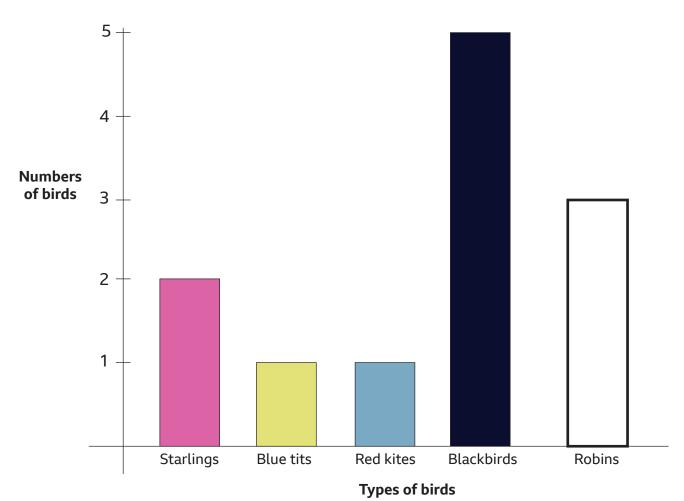
Blue tits and red kites

How many robins were spotted? Can you draw the number in the bar chart?

Clue 1: Fewer robins were spotted than blackbirds.Clue 2: The number of robins spotted is more than the sum of blue tits and red kites.

Clue 3: The number of robins spotted is equal to two of the other groups of birds added together.

Birds that were spotted



Glossary

habitat - the place where a living thing lives
identify - to recognise a particular person or thing
bar chart - a chart or graph that presents data or information using bars of different lengths
axis - a reference line that is used on graphs and grids